# What is the best way to manage juxtarenal AAA – fenestrate, chimney or open?

#### S.R.Vallabhaneni

Institute of ageing and Chronic Disease
University of Liverpool;
Royal Liverpool University Hospital





#### Disclosure

 CI of BSET-GLOBALSTAR Registry that received unrestricted research grants from Cook Medical and Vascutek (now Terumo Aortic)

Consultancy, conference travel from industry
 years ago

 No part of presentation is meant to be a product endorsement. Always refer to IFU





# What is the best way to manage juxtarenal AAA?

What is a juxtarenal aneurysm?

What ways to manage?

How can we tell?





#### Juxta = close to

AAA with neck shorter than 10mm

 AAA with neck unsuitable for standard EVAR (according to IFU)





# No Operation!

Rupture is not inevitable

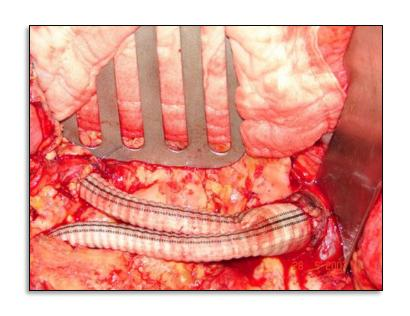
Operative mortality

• ?Incremental survival benefit





# Open repair



Durable

Slow convalescence

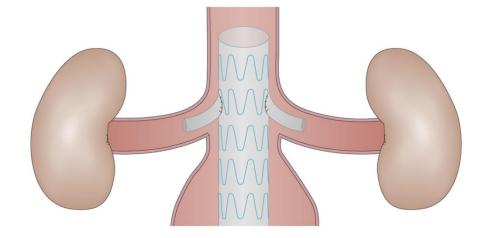
Mortality and morbidity

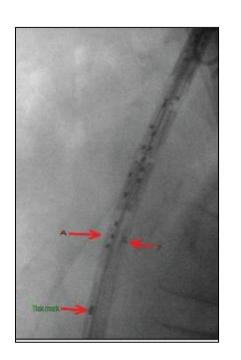
NVR 2018 Complex AAA mortality = 18%

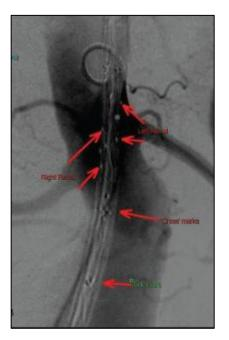


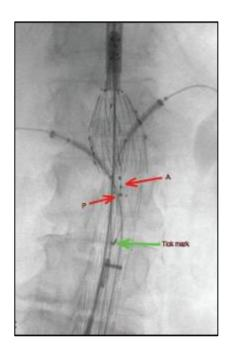


### Fenestrated EVAR







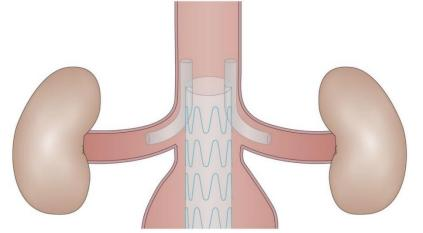






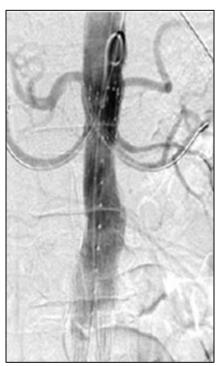


# **Chimney EVAR**





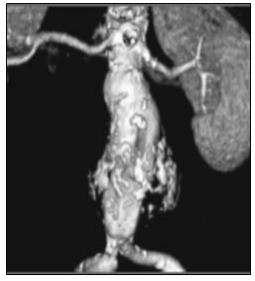






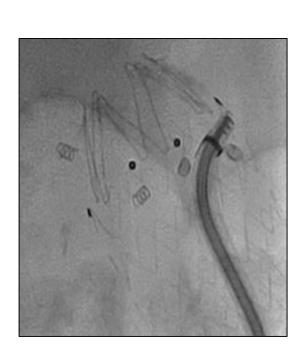


#### **EVAR + Endoanchors**

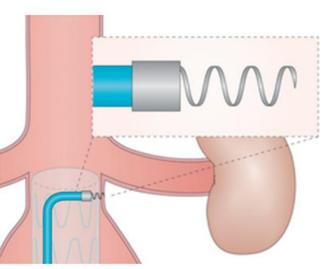
















#### Off-label standard EVAR











# Endovascular techniques

- Some more vigorously evaluated than others
- Lower risk of operative death
- Secondary intervention
- Late failure
- What is the magnitude of incremental benefit?
- How long does it last and at what cost?





# A Risk-adjusted and Anatomically Stratified Cohort Comparison Study of Open Surgery, Endovascular Techniques and Medical Management for Juxtarenal Aortic Aneurysms









### Investigators

Funded and supported by

NHS

National Institute for
Health Research

- Mr. Colin Bicknell, Imperial College Healthcare NHS Trust
- Mr. Jonathan Boyle, Cambridge University Hospitals NHS Trust
- **Professor John Brennan**, Royal Liverpool University Hospitals NHS Trust
- Mr Paul Hayes, Cambridge University Hospitals NHS Trust
- Professor Ian Loftus, St George's healthcare NHS Trust
- Mr Vince Smyth, Central Manchester University Hospitals NHS Foundation Trust
- **Dr Jai Patel**, Leeds Teaching Hospitals NHS Trust
- Dr Peter Rowlands, Royal Liverpool University Hospitals NHS Trust
- Professor William (Bruce) Campbell, Royal Devon & Exeter NHS Foundation Trust
- **Dr Andrew Cook**, University of Southampton
- Dr Rui Duarte, University of Liverpool
- Miss Charlotte Rawcliffe, Liverpool cancer Trials Unit
- **Dr Richard Jackson**, University of Liverpool
- Ms Clare Perkins, Public Heath England
- Mr Sacha Wyke, Public Heath England

This research is funded by the NIHR HTA Programme through a grant of £ 1.27 million.

The views expressed are those of the investigators and not necessarily those of the NHS, the NIHR or the Department of Health.



**Objective 1:** To compare different treatment strategies corrected for confounding characteristics

Objective 2: To identify if a particular characteristic gives better outcomes with a particular treatment strategy.

Objective 3: To compare different treatment in terms of overall survival and long-term treatment failure

Objective 4: To perform cost effectiveness analyses in terms of quality adjusted life years

Objective 5: To establish the clinical and cost utility of FEVAR and of off-label standard EVAR, in patients who are considered physiologically unfit for OSR, and to compare these against medical management.

Endovascular Services

#### **Inclusion criteria:**

- Elective Juxtarenal AAA repair in England
  - Four strata of anatomical complexity Corelab
- Juxtarenal AAA =/<55 mm and placed on Medical Management 'Operation-deferred'

#### **Exclusion criteria:**

- Aneurysm neck anatomy suitable for standard infrarenal EVAR within IFU of any CE marked device
- Emergency operations, Surgeon-modified devices
- Thoracic or thorcaoabdominal aneurysms
- 'Medical Management Operation Declined' patients





#### **Primary endpoints:**

- *Early:* Death
- Late follow-up: Mortality, aneurysm-related mortality

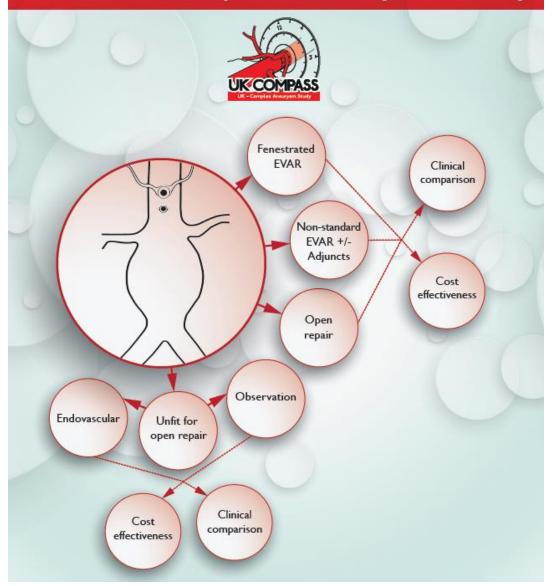
#### **Secondary endpoints:**

- Early: Paraplegia, secondary intervention, organ system complications, stent-graft complications
- Late follow-up: Secondary intervention, stent-graft complications, graft infection, graft rupture incisional hernia untreated / operated, anastomotic aneurysm, anastomotic-enteric fistula, renal infarction.
- PROMs:
- Quality of Life measures:
  - EuroQuol EQ-5D 5SL
  - Aneurysm-DQoL
  - Aneurysm-SRQ
  - Aneurysm TSQ
- Resource use diary





#### The UK COMplex AneurySm Study





- Will deliver the evidence called for in the NICE Guidelines Consultation
- Recruiting now
- Stand 32
- Thank you!



